The Economics of Predation: What Drives Pricing When There Is Learning-by-Doing?

David Besanko Ulrich Doraszelski Yaroslav Kryukov

Kellogg School of Management, Northwestern University Wharton School, University of Pennsylvania Tepper School of Business, Carnegie Mellon University

▲□▶ ▲□▶ ▲□▶ ▲□▶ □ のQ@

Predatory Pricing or Competition for Efficiency?

- Dynamic pricing models (e.g., Cabral & Riordan 1994, Besanko, Doraszelski, Kryukov & Satterthwaite 2010) can generate extremely aggressive pricing.
- Allegations of predation often surface in industries with learning-by-doing:
 - Semiconductor wars in 1970s and 1980s.
 - Japanese color televisions in 1960s and 1970s.
 - Intel vs. AMD in mid/late 2000s.
 - Chinese solar panels in 2012.
- Is this really predatory pricing or merely competition for efficiency on a learning curve?

(日)

Research Questions and Contributions

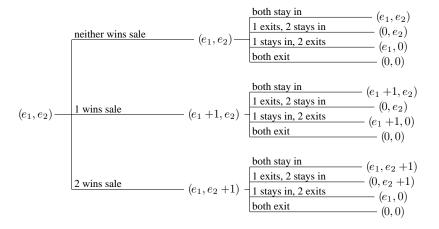
- When does predation-like behavior arise?
 - Routinely and under plausible conditions (generalize Cabral & Riordan 1994).
 - Coexists with non-predatory equilibria for same parameterization (formalize Edlin 2010).
- What drives pricing?
 - Isolate predatory incentives by decomposing equilibrium pricing condition.
 - Decomposition provides coherent and flexible way to define predatory incentives.
- What is the impact of predatory incentives (however defined) on industry structure, conduct, and performance?
 - Less severe conduct restrictions have small impact "on average."
 - More severe conduct restrictions have large impact by eliminating equilibria with predation-like behavior.
 - But they reduce competition for the market.

Dynamic Pricing Model with Learning-by-Doing

- Discrete-time, infinite-horizon stochastic game with two firms similar to Cabral & Riordan (1994) and Besanko, Doraszelski, Kryukov & Satterthwaite (2010).
- State $e_n = 0$ denotes firm $n \in \{1, 2\}$ as potential entrant.
- State e_n ∈ {1,..., M} indicates cumulative experience of incumbent firm. By winning sale, incumbent firm adds to cumulative experience and lowers production cost through learning-by-doing.

- Within-period timing:
 - Price-setting phase (transitions from state e to state e');
 - Exit-entry phase (transitions from state e' to state e'').

Decisions and State-to-State Transitions



・ロト・日本・モート・モー うへぐ

Exit Decision of Incumbent Firm

- Value functions: Expected net present value of future cash flows to firm 1...
 - . . . in state ${f e}$ at beginning of period ightarrow $V_1({f e});$
 - ... in state \mathbf{e}' after pricing decisions but before exit and entry decisions are made $\rightarrow U_1(\mathbf{e}')$.
- Value of remaining a going concern in the subsequent period:

$$\widehat{X}_1(\mathbf{e}') = \beta \left[V_1(\mathbf{e}')(1 - \phi_2(\mathbf{e}')) + V_1(e_1', 0)\phi_2(\mathbf{e}')
ight]$$
 ,

where β is discount factor.

• Firm 1's decision to exit:

$$\phi_1(\mathbf{e}', X_1) = \mathbb{1}\left[X_1 \ge \widehat{X}_1(\mathbf{e}')\right].$$

Probability of exiting:

$$\phi_1(\mathbf{e}') = E_X\left[\phi_1(\mathbf{e}', X_1)\right] = 1 - F_X(\widehat{X}_1(\mathbf{e}')).$$

• Bellman equation:

$$U_1(\mathbf{e}') = E_X\left[\max\left\{\widehat{X}_1(\mathbf{e}'), X_1\right\}\right].$$

Pricing Decision of Incumbent Firm

Bellman equation:

$$V_{1}(\mathbf{e}) = \max_{p_{1}}(p_{1} - c(e_{1}))D_{1}(p_{1}, p_{2}(\mathbf{e})) + D_{0}(p_{1}, p_{2}(\mathbf{e}))U_{1}(\mathbf{e})$$

+ $D_{1}(p_{1}, p_{2}(\mathbf{e}))U_{1}(e_{1} + 1, e_{2})$
+ $D_{2}(p_{1}, p_{2}(\mathbf{e}))U_{1}(e_{1}, e_{2} + 1).$

Pricing decision:

$$\overbrace{mr_1(p_1, p_2(\mathbf{e})) - c(e_1)}^{\text{static profit}} + \overbrace{\left[U_1(e_1 + 1, e_2) - U_1(\mathbf{e})\right]}^{\text{advantage-building motive}} + Y(p_2(\mathbf{e})) \underbrace{\left[U_1(\mathbf{e}) - U_1(e_1, e_2 + 1)\right]}_{(\mathbf{e}) - U_1(e_1, e_2 + 1)]} = 0,$$

advantage-denying motive

where

- $Y(p_2(e)) = \frac{D_2(p_1,p_2(e))}{1-D_1(p_1,p_2(e))}$ is conditional probability of firm 2 making sale;
- $mr_1(p_1, p_2(\mathbf{e})) = p_1 \frac{\sigma}{1 D_1(p_1, p_2(\mathbf{e}))}$ is marginal revenue.

Advantage-Building and Advantage-Denying Motives

- *Advantage-building motive*: By winning sale, firm may move further down learning curve and improve its competitive position in the future.
- Advantage-denying motive: By winning sale, firm may prevent rival from moving further down learning curve and becoming a more formidable competitor.
- Antitrust authorities question intent behind business strategy.
- Many ways to draw line between predatory pricing and competition for efficiency:
 - Short-run profit: AB and AD motives are predatory.
 - Dynamic competitive vacuum (Farrell & Katz 2005): AD motive is predatory.
 - Rival exit (Ordover & Willig 1981, Cabral & Riordan 1997): Specific terms in AB and AD motives are predatory.

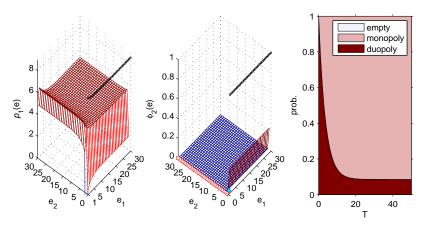
Equilibrium and Computation

• Symmetric Markov perfect equilibrium in pure strategies:

$$\begin{split} &V_2(e_1,e_2)=V_1(e_2,e_1), \quad U_2(e_1,e_2)=U_1(e_2,e_1), \\ &p_2(e_1,e_2)=p_1(e_2,e_1), \quad \phi_2(e_1,e_2)=\phi_1(e_2,e_1). \end{split}$$

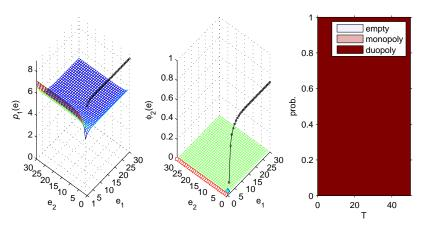
- Value and policy functions are the solution to a system of nonlinear equations (Bellman equations and optimality conditions).
- Existence is guaranteed (Doraszelski & Satterthwaite 2010), uniqueness is not.
- Natural-parameter homotopy to trace out slices of the equilibrium correspondence.

Aggressive Equilibrium: Predation-Like Behavior



Pricing decision of firm 1, non-operating probability of firm 2, and time path of probability distribution over industry structures.

Accommodative Equilibrium

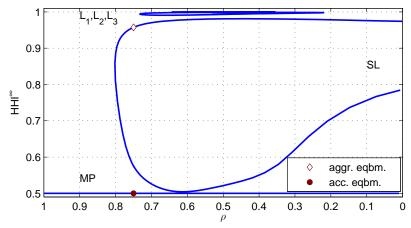


Pricing decision of firm 1, non-operating probability of firm 2, and time path of probability distribution over industry structures.

Competition for and in the Market

	aggressive equilibrium	accommod. equilibrium
<u>structure:</u> expected long-run Herfindahl index <i>HHI</i> ∞ conduct:	0.96	0.50
expected long-run average price \overline{p}^{∞} performance:	8.26	5.24
expected long-run consumer surplus CS^{∞}	1.99	5.46
expected long-run total surplus TS^∞	6.09	7.44
discounted consumer surplus CS ^{NPV}	104.17	109.07
discounted total surplus <i>TS^{NPV}</i>	110.33	121.14

Predation-Like Behavior Arises Routinely

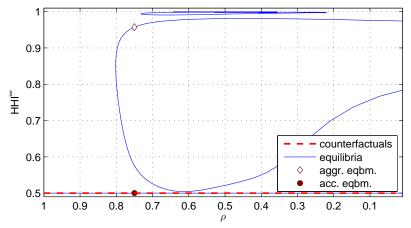


ヘロト 人間ト ヘヨト ヘヨト

э

Equilibrium correspondence: Progress ratio ρ .

Conduct Restrictions Eliminate Equilibria



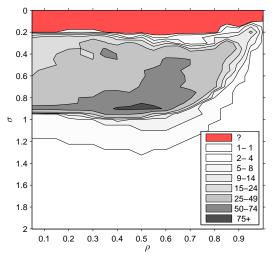
Counterfactual correspondence for dynamic competitive vacuum: Progress ratio ρ .

Multiple Equilibria

- In 2000 Ariel Pakes wrote: "... we have experimented quite a bit with the core version of the algorithm, and we never found two sets of equilibrium policies for a given set of primitives..."
- In 2013 an anonymous referee wrote: "I should note that virtually all Markov Perfect Models have multiple equilibria..."

(日)

Multiple Equilibria



Number of equilibria. Progress ratio ρ and degree of horizontal product differentiation $\sigma.$

▲□▶ ▲□▶ ▲目▶ ▲目▶ 三目 - 釣�?

Multiple Equilibria

- Some equilibria are similar to each other, others are different.
- How to estimate primitives? How to conduct counterfactual exercises?
- Are 181 equilibria very different from a continuum?
- Are we better off computing subgame perfect equilibria (Judd, Yeltekin & Conklin 2003)?
- State summarizes history of play → bootstrapping and sunspots (Besanko, Doraszelski, Kryukov & Satterthwaite 2010).

(日)

Concluding Remarks

- Predation-like behavior arises routinely and under plausible conditions in dynamic pricing models.
- Aggressive equilibria with predation-like behavior typically coexist with accommodative equilibria.
 - Guiding firms' expectations can be powerful tool for antitrust authorities.
- Conduct restrictions may eliminate equilibria with predation-like behavior, but they reduce competition for the market.
 - Judge Breyer's "bird-in-hand:" Price of making future consumers better off is making current consumers worse off.
- Viewing a dynamic world from a static perspective can be costly.
 - Current *Brooke Group* standard takes a static perspective.
- Embarrassment of riches: Multiple equilibria.